

# **DL10-A**

# Adjustable LED Downlight with MR16 Style Lamp

### **Key Features**

- MR16 style, 10W LED lamp downlight
- Cool white and Warm white lamp options
- Adjustable bezel (Fixed version available)
- Bezel finish options
- Quick and simple to install with simple spring clip fixing
- Operates on 24V constant voltage control gear
- Dimmable via the appropriate driver
- Wide beam angle as standard
- Long life and low maintenance

### **Lamp Colour Options**

cw Cool White

ww Warm White

## **Bezel Colour Options**

PB - Polished brass PC - Polished chrome W - White

SN - Satin nickel

SS - Satin silver

#### **Materials**

• Body/Bezel: Aluminium

## **Lamp Options**

• 10W LED

## **Beam Angles**

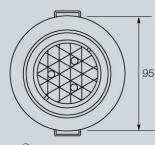


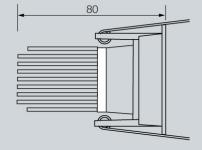
Narrow beam to special order



The DL10-A downlight integrates an excellent MR16 style 10W LED lamp into a compact adjustable downlight available in a variety of finishes. The cool white and warm white lamp colour temperature options, wide beam angles and dimming capability make DL10 -F ideally suited to replicating the display and ambient lighting effects of dichroic lamps with a fraction of the power consumption.

### **Dimensions**





Cut out diameter: 80mm

## Weight

• 0.25kg





# DL10-A

# Adjustable LED Downlight with MR16 Style Lamp

#### Installation

- Simple spring clip retention
- Cut out diameter: 80mm
- Minimum recessing depth: 110mm (allows clearance from the heat sink)
- Supplied with 500mm lead fitted with 2 pole miniAMP connectors (250mm lead length from the inline converter)





DL10 installed via simple spring clip

### **Power Input**

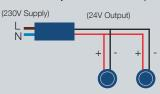
• 24 Volts

## **Power Consumption**

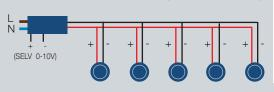
• 10 Watts

## Wiring Diagrams

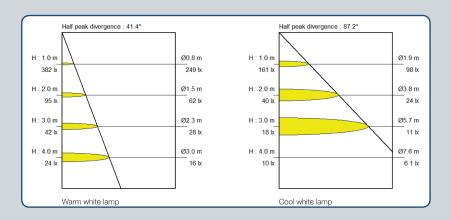
Fixed output: LS-24V20W (runs 1 to 2 x DL10)



Dimmable output: LS-24V50WD (dims 1 to 5 x DL10)



### Photometric Data



### **Recommended Drivers & Cables**

(Multiple luminaires to be wired in parallel to one driver)

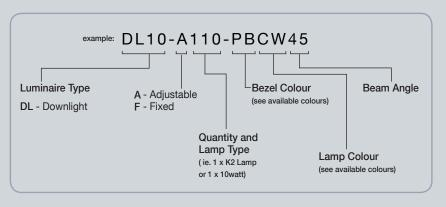
Fixed output: LS-24V20W (runs up to 2 DL10 luminaires)

LS-24V50W (runs up to 5 DL10 luminaires)

Dimmable: LS-24V50WD (runs up to 5 DL10 luminaires)

Mating Cable: LS-LM1

## **Ordering Codes**



Cogent Lighting,

20 Greenhill Crescent, Watford Business Park, Watford, Herts, WD18 8JA, UK.
T: +44 (0)1923 698090 F: +44 (0)1923 698081
E: info@cogentlighting.com www.cogentlighting.com

